### LESSON 13 \_\_\_\_\_\_ MULTISYLLABIC WORD READING

Lesson 13 Word Cards

**Guided Practice: Activity 1** Syllable Cards

### **Guided Practice: Activity 2**

Syllable Squares Worksheet Syllable Squares Template Syllable Squares Tokens

### **Guided Practice: Activity 3**

Syllable Football Game Board Syllable Football Token

### **Guided Practice: Activity 4**

Spinner Instructions for Syllable Type Word Spelling Syllable Type Word Spelling Worksheet

### **Independent Practice: Activity 3**

Beginning With... Tokens

Atlantic

## consist



activate

bronco

debate

demand

demonstrate

# equipment

disrupt

estimate

escape

expand

### habitat

invade

factory

### include



multiply

obtain

prevent

locate

navigate

prepare

### profit

brovide

retreat

profile

### prohibit

regulate

# stampede

### transit

valley

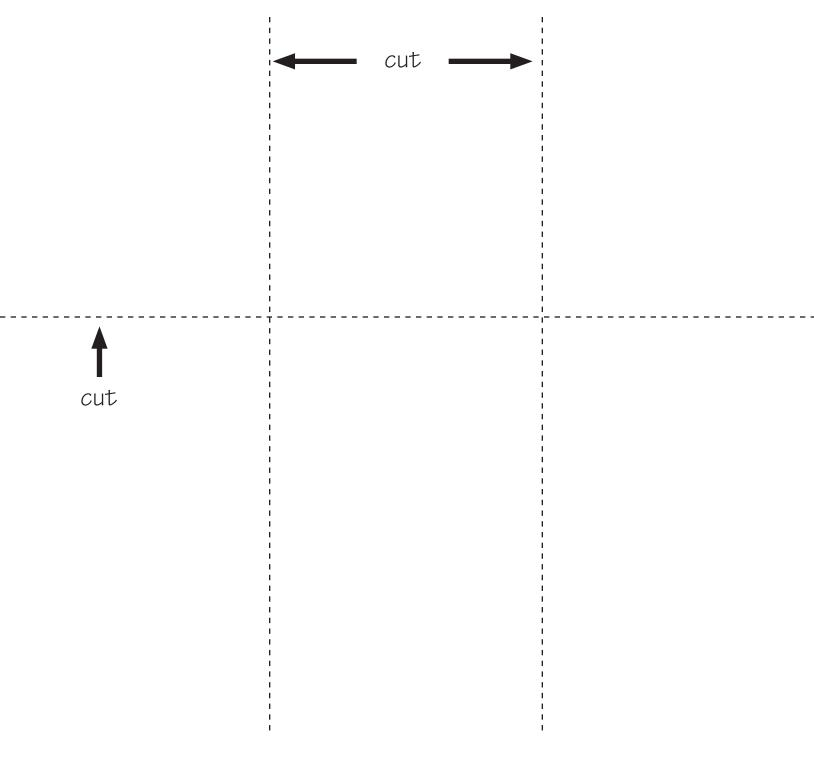
SOlO

## tornado

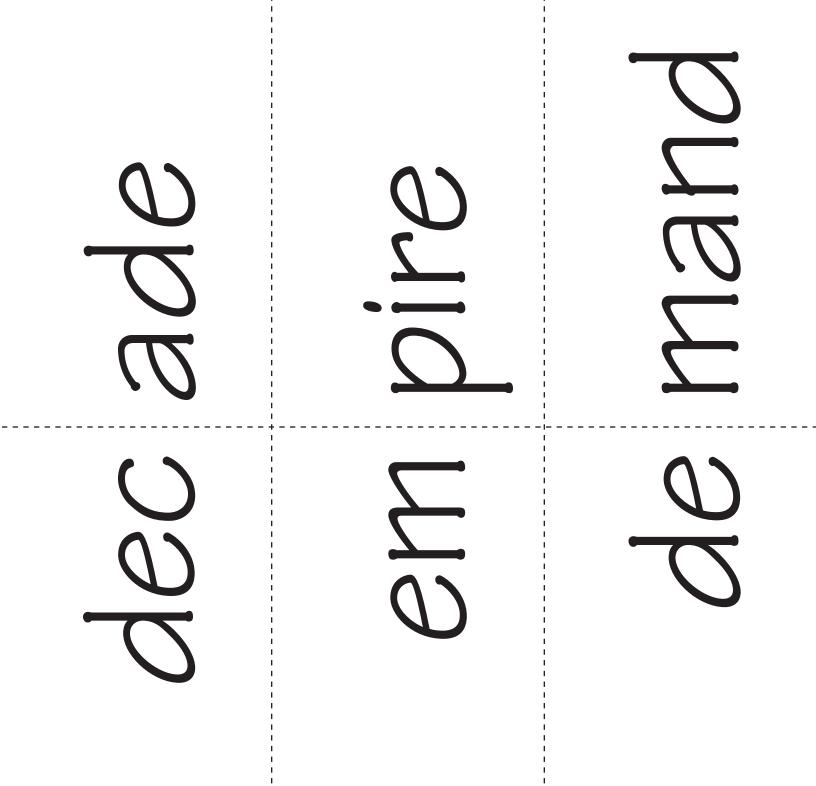
unite

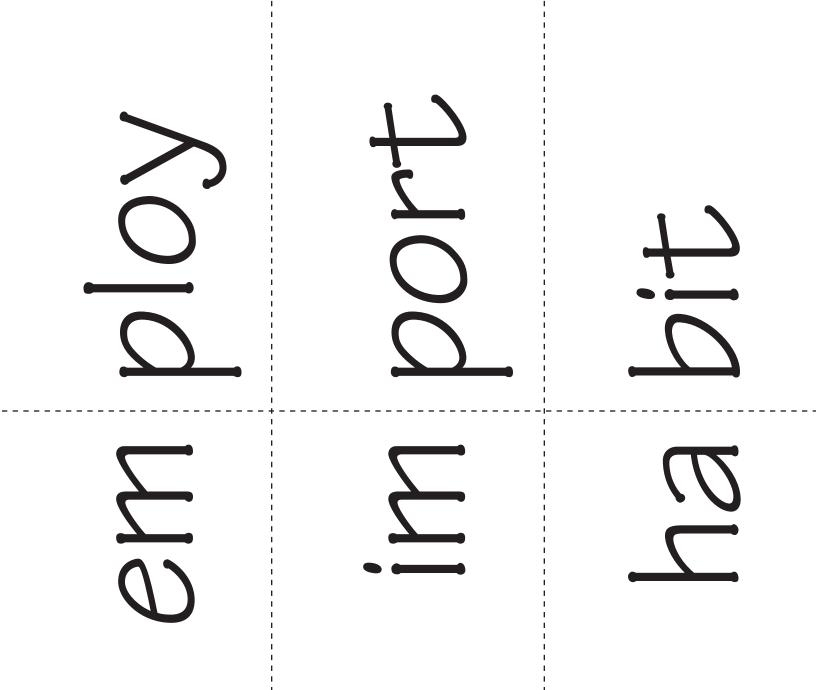
### SYLLABLE CARDS

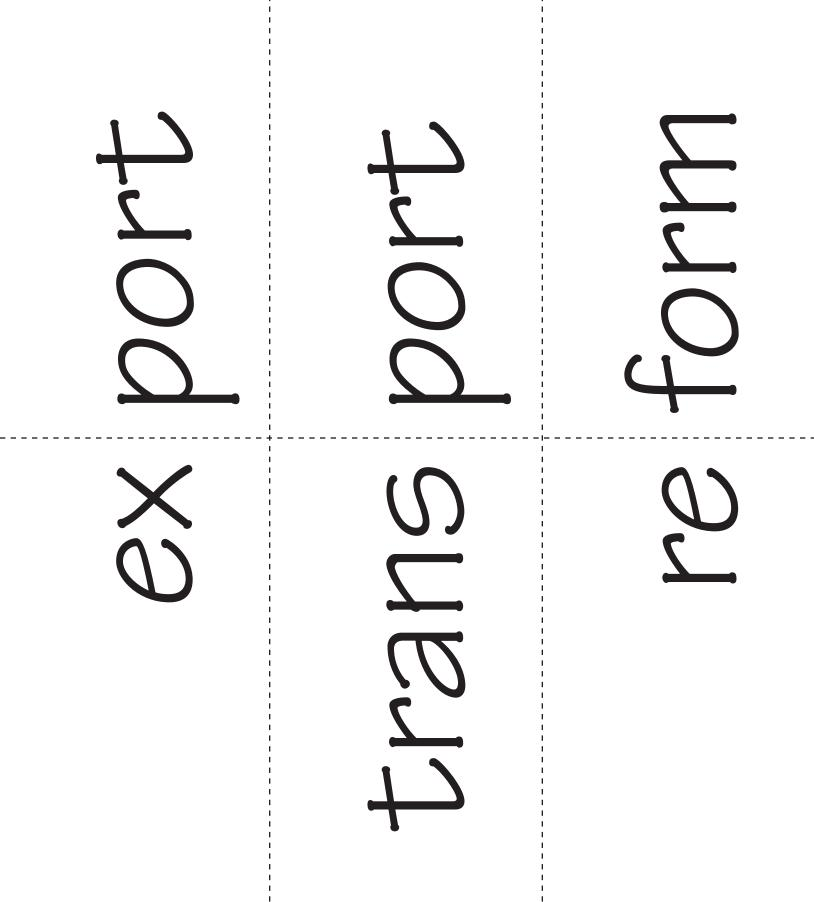
To make the cards on the following pages, cut on the dashed lines.



C D D C <u>い</u> (1) <u>С</u> О Ŧ  $\mathcal{O}$ **C O D** ろし





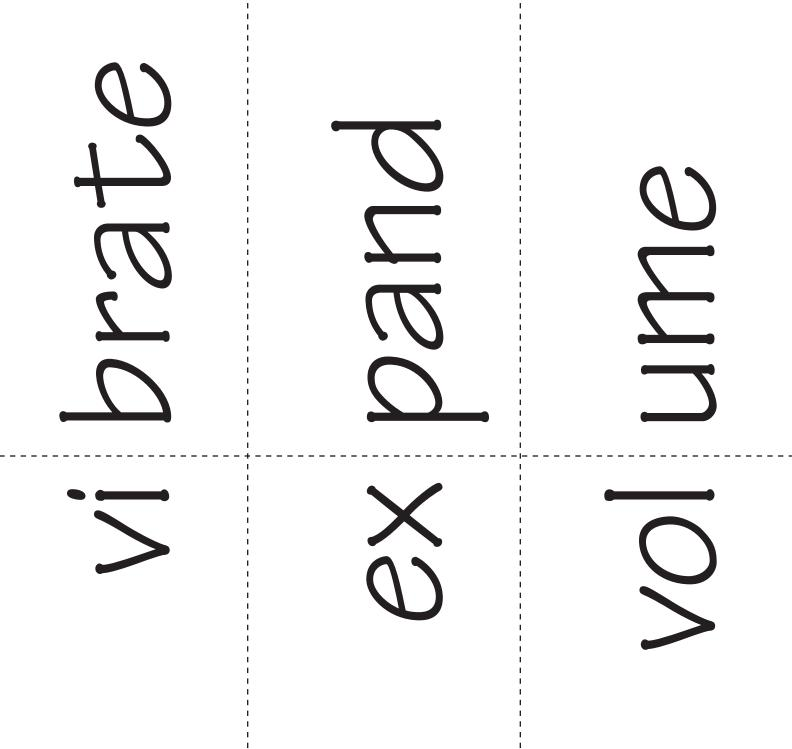


## **7** の た D D D

70020

duct ロの

### Jr D t O C t 2 6 6 +5 $\bigcirc$ 2 O2



### 

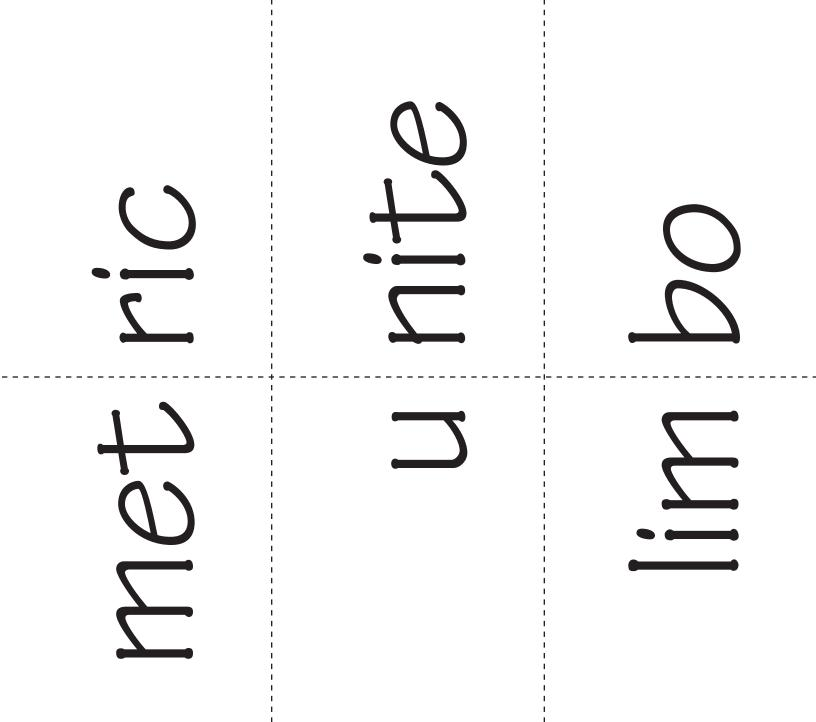
らく く


060t


とく

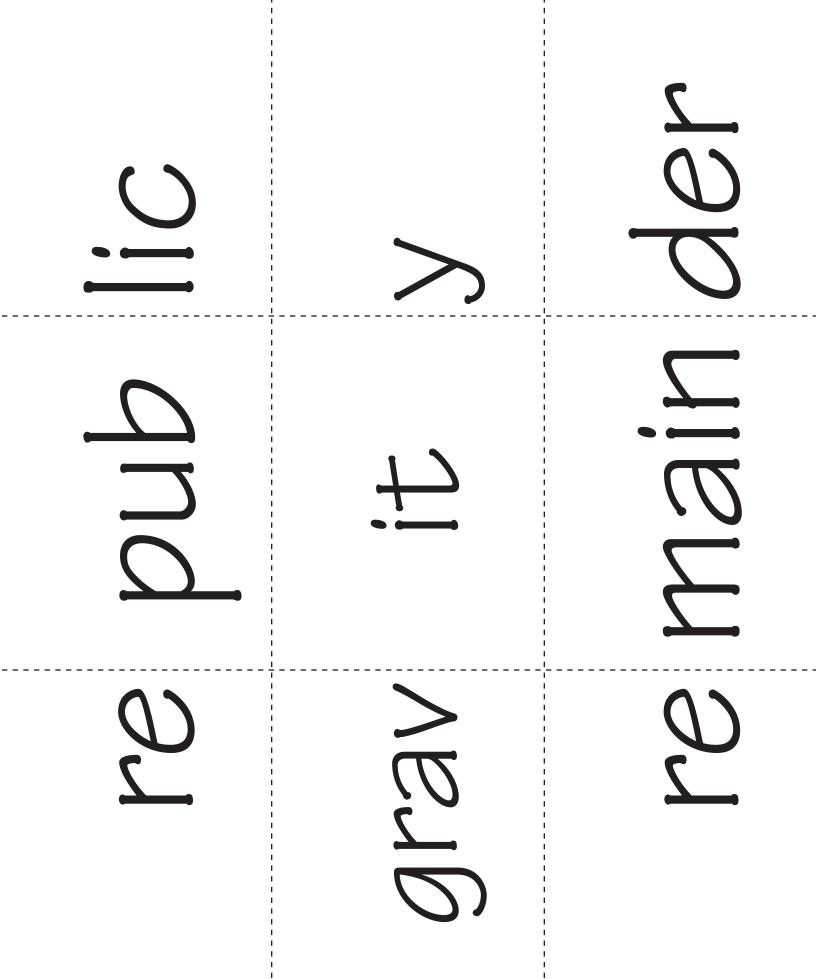


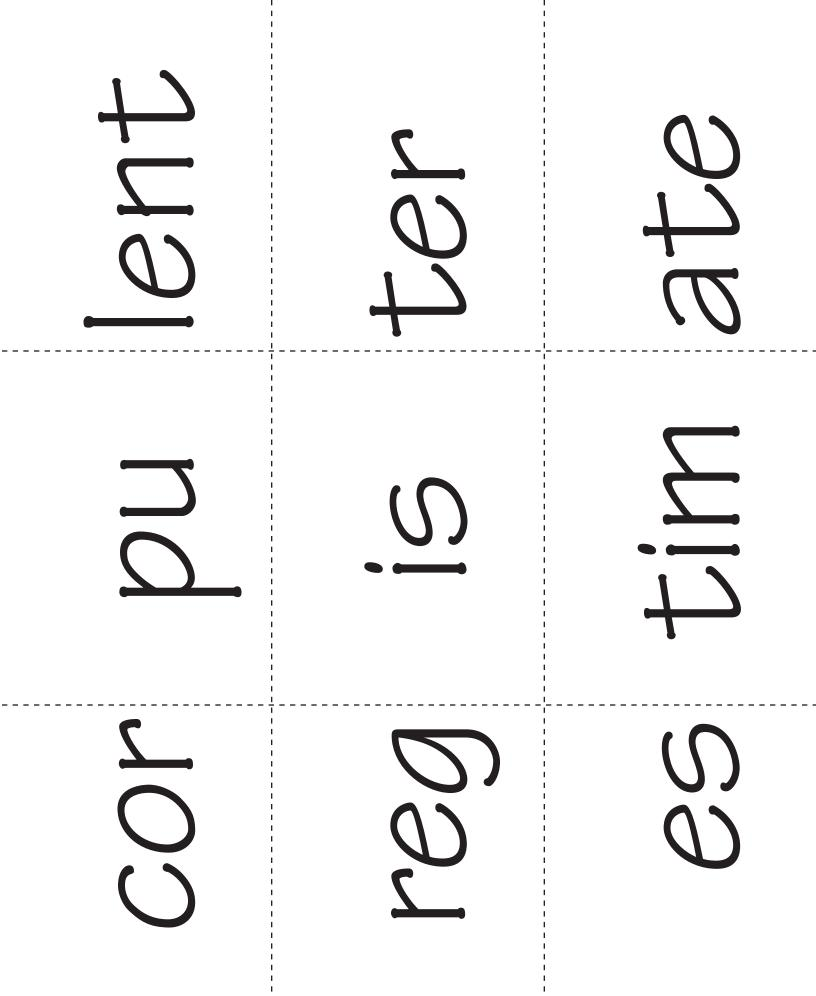












### SYLLABLE SQUARES

|   | А         | В        | С      | D        |          | F        |
|---|-----------|----------|--------|----------|----------|----------|
|   | pretend   | decay    | punish | basic    | unfold   | launch   |
| 2 | stride    | loudly   | missed | classic  | complete | farmland |
| 3 | stampede  | object   | lumber | least    | divide   | gardener |
| 4 | relocate  | withdraw | orbit  | forest   | unlawful | educate  |
| 5 | entertain | follow   | event  | clearing | repay    | started  |
| 6 | profit    | grant    | messy  | destroy  | form     | enlist   |

### SYLLABLE SQUARES

|   | А | В | С | D | Ш | II. |
|---|---|---|---|---|---|-----|
| 1 |   |   |   |   |   |     |
| 2 |   |   |   |   |   |     |
| 3 |   |   |   |   |   |     |
| 4 |   |   |   |   |   |     |
| 5 |   |   |   |   |   |     |
| 6 |   |   |   |   |   |     |

### SYLLABLE SQUARES TOKENS

To make these tokens for Syllable Squares, cut on the dashed lines. Draw the tokens from a bag to play the game.

| A1            | B1 | C1 | D1 | E1 | F1        |
|---------------|----|----|----|----|-----------|
| A2            | B2 | C2 | D2 | E2 | F2        |
| A3            | B3 | С3 | D3 | E3 | F3        |
| A4<br>  ⊢ – – | B4 | C4 | D4 | E4 | <b>F4</b> |
| A5            | B5 | С5 | D5 | E5 | F5        |
| A6            | B6 | C6 | D6 | E6 | F6        |

Word Recognition and Fluency: Effective Upper-Elementary Interventions for Students With Reading Difficulties © 2010 The Meadows Center for Preventing Educational Risk, the University of Texas at Austin

### SYLLABLE FOOTBALL

|            | TEAM A |            |
|------------|--------|------------|
|            |        |            |
|            |        |            |
|            |        | Ι          |
| 29<br>0    |        |            |
|            |        | 20         |
| <b>C</b>   |        | $\bullet$  |
| 30         |        | 30         |
| <b></b>    |        |            |
| 40         |        | 40         |
| SI .       |        | $\bigcirc$ |
| <u>ย</u> ั |        | 50         |
| 40         |        | 40         |
|            |        | 7          |
| <u>ట</u>   |        |            |
| -          |        | 55         |
| 29<br>0    |        | <u> </u>   |
| •          |        | 57         |
| 10         |        | $\bigcirc$ |
| 0          |        | Ι          |
|            | a maat |            |

Word Recognition and Fluency: Effective Upper-Elementary Interventions for Students With Reading Difficulties © 2010 The Meadows Center for Preventing Educational Risk, the University of Texas at Austin

### SYLLABLE FOOTBALL TOKEN



Word Recognition and Fluency: Effective Upper-Elementary Interventions for Students With Reading Difficulties © 2010 The Meadows Center for Preventing Educational Risk, the University of Texas at Austin

### SYLLABLE TYPE WORD SPELLING

### MATERIALS

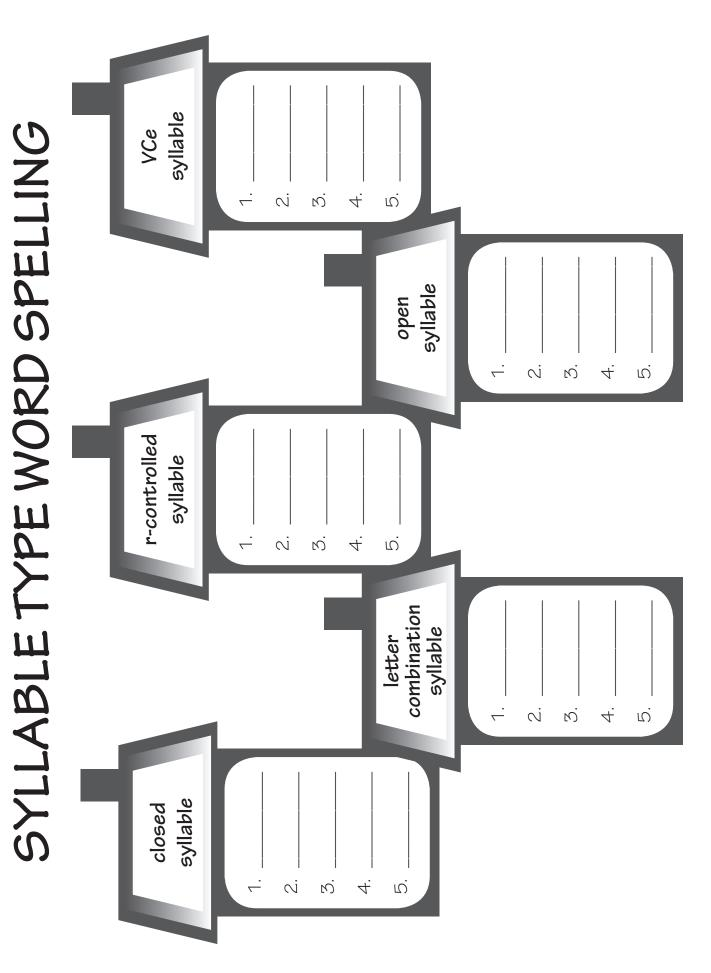
- Paper plate
- Brass brad
- Material for spinner pointer (e.g., coffee can lid, plastic drinking straw)
- Two spacers (e.g., washers, grommets, or eyelets from a hardware store)
- Scissors

### PREPARATION

- Divide and label the paper plate with each of the syllable types (e.g., letter combinations, VCe).
- Cut an arrow out of the material for the pointer.
- With scissors, make a small hole in the center of the paper plate.
- Punch a small hole in the arrow.

### ASSEMBLY

- Place a washer over the hole in the paper plate.
- Place the pointer over the washer.
- Place another washer over the pointer.
- Line up the holes in the paper plate, washers, and pointers.
- Secure everything with the brass brad, pushing it through the spinner from top to bottom.
- Open the brad tabs on the underside of the paper plate to hold assembly in place.
- Check whether the pointer spins freely and adjust as necessary.



Word Recognition and Fluency: Effective Upper-Elementary Interventions for Students With Reading Difficulties © 2010 The Meadows Center for Preventing Educational Risk, the University of Texas at Austin

### **BEGINNING WITH... TOKENS**

Cut along the dashed lines. Draw the tokens from a bag to play the game.

